



### Sink Leonardo Gun Metal 33" x 20" – U/M

Kitchen Sinks

Code: 1014 666

PVD Gun Metal AISI 304 Stainless steel Satin finish Undermount x cross bending for easy water draining



#### **DETAILS**

Series	Leonardo
Material	AISI 304 stainless steel
Texture	Satinato
Finish	PVD
Coloring	Gun Metal
Thickness	16 Gauge (1.5 mm)
Inset type	Undermount
Overall dimensions	32 <sup>5/8</sup> " x 19 <sup>5/16</sup> "



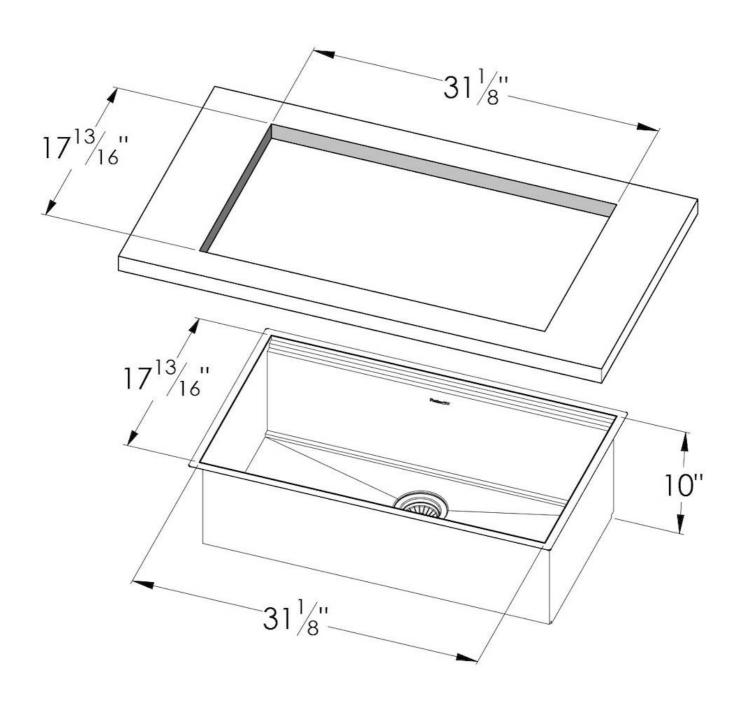
Bowls dimensions	1 bowl 31 <sup>1/8</sup> " x 15 <sup>3/4</sup> "
Bowls depth	10"
Cut out	31 <sup>1/8</sup> " × 17 <sup>13/16</sup> "
Waste fitting type	3 ½ - with stainless steel basket
Bowls bottom	X cross bending for easy water draining
Underside	Protected with heavy duty undercoating
Fixing system	Undermount fixing kit (brass insert and clips)
FEATURES	
GUN METAL	The Gun Metal finish is obtained by treating steel with a physical process called PVD (Phisical Vacuum Deposition) which deposits particles of noble metals on the surface. The result is a unique and refined aesthetic effect, and an improvement of the mechanical properties of the steel which is more resistant to impact and scratches.
Diamond-shape bottom	The draining of water is an important feature in a sink, and it's always taken good care of in Foster products. In the bent-welded sinks, which would have a flat bottom, the proper draining is guaranteed by the elegant beveling, which helps the water flow.
High thickness	1.5 mm thick steel. A significant thickness, which guarantees the maximum sturdiness and durability.
Basket 3,5" waste fitting	The drain is equipped with a large 3.5" drain, with the practical basket cap that prevents the discharge of solid parts.



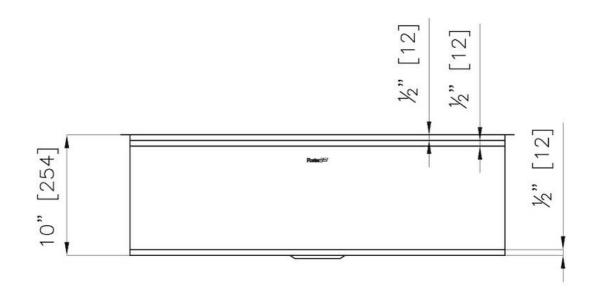
Triple recess - sliding accessories

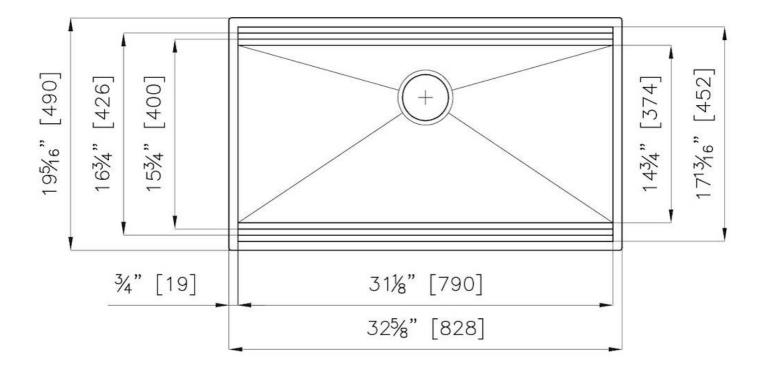
The Foster Milano sink has an ingenious design that makes it simple to use a large set of optional accessories. On the topmost supporting step, the innovative Black grids slide, creating a large and practical surface to rinse food and crockery. The second step is meant to support and allow the sliding of a complete combination of accessories, which make some operations practical and safe: rinse, drain, slice, grate... everything can be done inside the sink. The third supporting step is on the bottom of the bowl. On this step one can rest the Black grids, making it possible to rinse foodstuffs without their coming in contact with the bottom of the sink, which may be dirty.

#### **TECHNICAL DATA**



## Foster ==

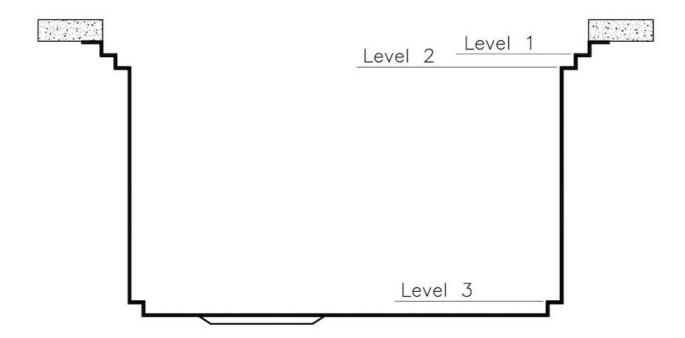






## Leonardo Optional accessories

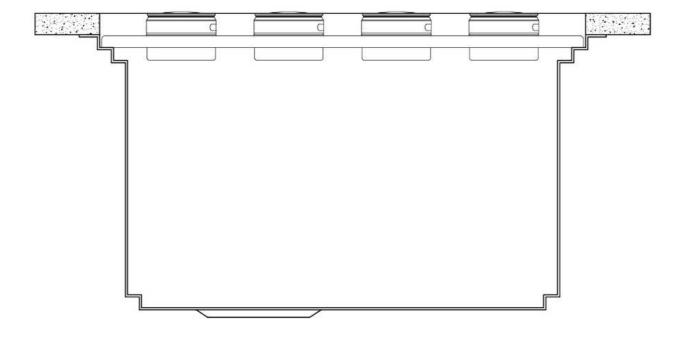
The "rails" system makes it possible to use a combination of numerous accessories. Grids, chopping boards, utensils' ranging system, bowls and containers of different dimensions can be alternated in the workspace with a simple gesture, and can easily be stacked, in order to be on hand at all times.





### Leonardo Level 1

Compatible accessories:





### Leonardo Level 2

Compatible accessories:

8153 100 8631 300 8644 101



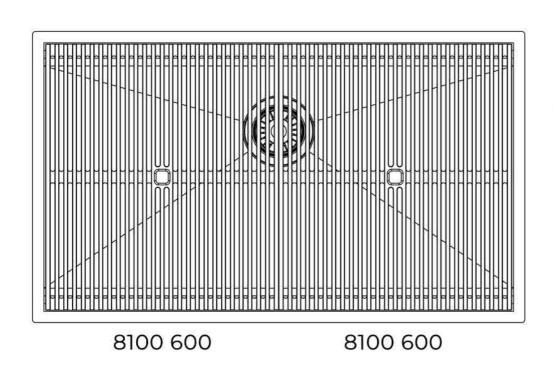


### Leonardo Level 3

Compatible accessories: 8100 600

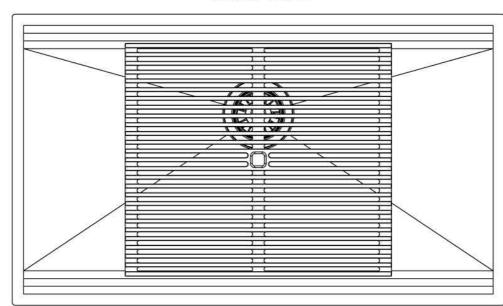






Edge positioning

8100 600



Bottom positioning

**OPTIONAL ACCESSORIES** 

# Foster ==



**3 Bottles-holder set** 8100 621



**3 Bowls set** 8100 622



**4 Spices-holder set** 8100 620



Grating kit complete with ring support and food collection tray

8159 101

\* only in combination with the accessory 8644 101



**Leonardo Black grid** 8100 612



Stainless Steel dishes holder 8100 303 \* only in combination with the accessory 8644 101



Stainless steel perforated pan PVD Gun Metal

8151 006



Waste disposer throat PVD Gun Metal

8669 046



PVD Gun Metal automatic kit for waste-fitting

8407 136



White bowl

8153 100



**Twin Chopping Board** 

8644 101



**Chopping Board** 

8631 300

# Foster ==





#### **RECOMMENDED PAIRINGS**



Faucet Capri Gun Metal 8467 605



Milano Cooktop Gun Metal 6 burnes 7639 906



Induction Cooktop 30" 7371 947